# FIBERNET MAX VIDEO USER GUIDE

MENU

GUIDE

LAST

MUTE

2

5

TUV

8

0

amino

1

4

PORS

7

D

3

6

WXXX

9

Power - Turn device on/off

TV Input – Change input of TV

Device Control-TV, STB, DVD, AUX

Options - Provides additional options for onscreen menu

Menu – Display on screen menu

Back-Goesback one level within menus

Navigation - Arrows navigate menu, OK executes selected menu option

Exit - Exits the current menu

Shortcut-Color code buttons correspond to features enabled by service provider

Vol+/--Increase or decrease TV volume

Number Keys - Allows on/off direct access to specific channels and menu items

Dot - Display on screen keyboard for certain applications

**DVR** – Feature enabled by service rovider by service provider

Transport Keys—Rewind, Fast Forward, Replay, Pause, Skip, Stop and Play AUX

Rec-Start or Stop recording a program

Info – Display On screen information about the current program

**VOD** – Feature enabled by service provider

Guide – Display on screen guide

Last-Changechanneltothe previously viewed channel

Ch/Pg+/--Change channel or page up and down

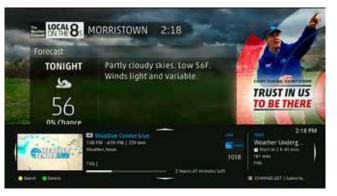
Mute - Turns TV volume

cc - Closed caption on/off Media – Feature enabled

Live TV – Feature enabled by service provider



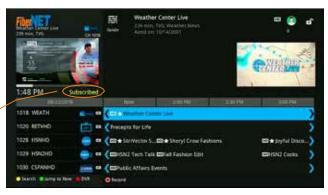
### **DETAILED CHANNEL INFORMATION**



- Press INFO.
- 2. Use Arrow Keys to view previous or next channel info.
- 3. Press **OK** to tune to the channel being previewed.
- 4. Press **EXIT** to hide channel information.

2





- Press GUIDE.
- 2. Use Arrow Keys to navigate.
- Press OK to tune to the selected channel.
  - Use SKIP to progress forward 12 hours
  - Use Ch+/- to scroll up and down the guide
  - Use Number Pad to go directly to a channel.

Press GUIDE, while in the channel guide, to change lists. Subscribed, All, and HD are defaults and can not be changed or removed.

- Subscribed Shows channels you are subscribed to
- All Shows all channels in the channel lineup
- HD Shows only HD channels
- Favorites Shows favorites you have setup.

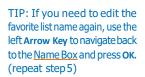
NOTES: Favorites will not be an option if you have not setup favorite lists. The guide will remember the last setting you chose.





- Press MENU.
- 2. Use Arrow Keys to navigate to Favorites and press OK.
- 3. Press **OK** again to create a new favorite list.
- Press ok to rename your favorite list.





- Use the Arrow Keys and the OK button to rename the favorite list. Select <u>Done</u> and press OK to apply the new name.
- 6. Use the up and down Arrow Keys to navigate the channel guide and press OK on each channel you want included in your favorite list. A heart icon will indicate the channel is included.
- 7. Use the right Arrow Key to navigate to Update and press OK.
- Press **OK** again.
- 9. Use Arrow Keys to navigate the <u>Favorites Row</u> and press OK to select your Favorite List.
- Press GUIDE and use the Arrow Keys to navigate the channels in your list and press OK to tune to the channel. Press GUIDE multiple times to change to a different favorite list.





### **DVR RECORDING**



- Press RECORD.
- Press INFO to see recording is taking place, you will see a small flashing Red Dot in the info bar.
- 3. Press **STOP** to stop recording.
- 4. Use Arrow Keys to navigate to Yes and press OK to confirm.





- 1. Press GUIDE
- Use Arrow Keys to navigate to the program you want to record and press OK to select it (OR press RECORD to start recording immediately.)
- 3 Use Arrow Keys to navigate to Record and press Ok.
- Youcanalsousethe <u>Arrow Keys</u> to navigate to <u>Reminder</u> and/or <u>Auto Tune</u> and press <u>OK</u>. <u>Auto Tune</u> will automatically tune to the channel when the broadcast starts. <u>Reminder</u> will display a message on your TV that you wanted to watch the program.

TIP: Press the Yellow Triangle button to use the search option allowing you to find related programs based on your entered text in the search field.



### **CANCEL A SCHEDULED RECORDING**



- 1. Press MENU.
- 2. Use Arrow Keys to navigate to DVR and press OK.
- 3. Use Arrow Keys to navigate to the <u>To Record</u> and press OK.
- 4. Use the Arrow Keys to navigate to the Recording and press OK.
- 5. Press **OK** again to cancel.
- 6. Use Arrow Keys to navigate to Yes and press OK to confirm.





- Press MENU.
- 2. Use Arrow Keys to navigate to <u>DVR</u> and press **OK**.
- 3. Use Arrow Keys to navigate to the Recordings and press OK.
- 4. Use the Arrow Keys to navigate to the Recording you want to playback or delete and Press OK.
- 5. Use the Arrow Keys to navigate to Play or Delete and press OK.
- If deleting, use the Arrow Keys to then navigate to Yes and Press OK.



# cmino

### **DVR FUNCTIONS WITH LIVE TV**

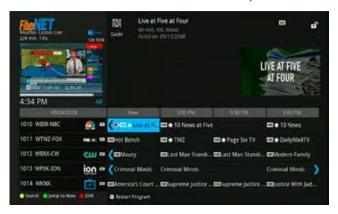


- Press REW to rewind live TV or PAUSE to pause live TV. Press the REW button multiple times to change how fast you rewind.
- 2 Press PLAY to start watching from the pause or rewind spot.
- Press FF to fast forward. Press the FF key multiple times to change how fast you fast forward.
- 4. Use the **STOP** OR **LIVE TV** key to return to the live TV broadcast.



### RESTART PROGRAM FROM BEGINNING

Available on some HD channels. DVR not required.

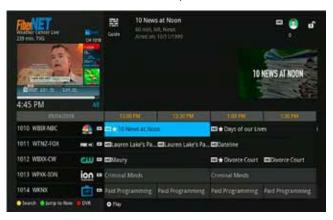


- Press GUIDE.
- 2. Use Arrow Keys to navigate to the HD Channel and press PLAY.
- 3. To jump to the live broadcast press LIVE TV.
- 4. To return to the prior program press **STOP**.

### **GO BACK**

Available on some HD channels for broadcasts within the past 24 hours.

DVR not required.



- Press GUIDE.
- 2. Use Arrow Keys to navigate to the Channel.
- 3. Use the Left Arrow Key to go back to the <u>Time</u> of broadcast.
- 4. Press PLAY.
- 5. Press **STOP** to stop replaying and return to the channel guide.
- 6. Pess LIVE TV to return to live broadcast.



## **VIDEO ON DEMAND**



- Press VOD.
- Use Arrow Keys to navigate to desired <u>Category</u> and press <u>OK</u> (or navigate to a category program and press <u>OK</u> to access it immediately.)
- Usethe Arrow Keystonavigate programs in the category screen and press OK to see detailed program info.
- Use the Arrow Keys to navigate the Options Strip and press OK to choose selected option. The price of a program is located above the options strip.

TIP: You can also press the  $\bf MENU$  key to access all VOD plus everything that you have recorded on your DVR and a list of FAVORITES.

### **PROGRAMMING REMOTE**

8

### **Code Tables Method**

- Locate the device code for your device in the device codes table beginning on the next page. If you cannot find the device code for your device or it does not work after trying the listed device codes for your device brand, then you can try the auto search method below.
- Turn on yourdevice.
- On the remote control, press the Device Control Key (TV/STB/DVD/AUX) to choose the device mode
- Press and hold SETUP until the LED blinks twice.
- 5. Enter the five-digit device code for your device. If you perform this procedure correctly, the LED will blink twice. Otherwise, it has a long blink.
- 6. Press **POWER**. If your device turns off, setup is complete.
- 7. If your device does not turn off, repeat this procedure using the next code for your device brand.

### **Auto Search Method**

If your device does not respond to the remote control after trying all device codes listed for your brand, or if your brand is not listed, try searching for your device code as follows:

- 1. Turn on yourdevice.
- On the remote control, press the corresponding Device Control Key (TV/DVD/ AUX) to choose the device mode.
- 3. Press and hold **SETUP** until the LED blinks twice.
- 4. Press Number Keys 9 9 1.
- Press POWER
- 6. Press CH + repeatedly until your device turns off.
- 7. Press and hold **SETUP** until LED blinks twice to save the working code.

### Reset

- Press and hold SETUP until the LED blinks twice.
- 2 Press Number Keys 9 7 7.
- Press and hold SETUP until the LED blinks twice. LED has a long blink in case
  of error.

### **Punch Through Setup**

- By default, a key pressed on the remote control is sent to the selected device mode only. The punch through function allows specific keys to be sent to a particular device. (For example, the volume +/- key may need to be sent to the AUX device instead of the TV).
- Press and hold SETUP until the LED blinks twice.
- 3. Press Number Keys 9 7 8.
- 4. Press source **Device Control**, e.g. TV.
- 5. Press KEYS to punch through, e.g. VOL +/-, MUTE.
- 6 Press target Device Control, e.g. STB, DVD.
- Press and hold SETUP until the LED blinks twice. LED has a long blink in case of error.

### **Punch Through Reset**

- Press and hold SETUP until the LED blinks twice.
- 2. Press Number Keys 9 7 8.
- Press and hold SETUP until the LED blinks twice. LED has a long blink in case of error.



### REMOTE DEVICE CODES

Your Nova Remote Control can control many brands and models of devices. The following pages list device codes for many brands of devices. Many brands list more than one code, and you may need to test several codes to find the best match for your devices. Your devices may be supported even if your brand is not shown in the list below. It you cannot locate your locate your brand, or now of the listed device codes works then you may still use the "Program Remote using Auto Search" to try to locate a suitable device code.

Pinnacle

33774, 33728

Harman/Kardon

32241. 31304.

### Audio - Amplifier

32706, 32134

Denon

Durabrand	31568	Speakers			32443, 33418,
Halcro	31934	Pioneer	33956		30189, 32670
Harman/Kardon	30892, 33045	Polk Audio	33429	Insignia	32175, 31030,
Left Coast	30892	Proficient	33661	198344.50140.00	32169, 32472,
Marantz	32138, 30892,	RCA	33969		32929, 32966,
	31892	Samsung	32660, 32609	200.00	33210, 31077
Memorex	31568	Sharp	33736, 33097	Integra	31805, 32730,
Optimus	30823	Sonos	33919		31320, 32503,
Parasound	31934	Sony	33700, 32610	111000	30135, 31298
Philips	30892	SpeakerCraft	33661	JBL	32241
Pioneer	30823	Toshiba	33627	Jensen	31389
Polk Audio	30892	VIZIO	32454	JVC	31676, 32040,
RCA	30823	Yamaha	32458,32021,		31374, 32331,
Regent	31568		33153, 33917		32239, 31871,
Sony	33903	ZVOX	32332, 33913,		33115, 33274
			32334	Kenwood	31570, 31313,
Audio - Accesso	ory	Audio - Receiver		NATO 1	30186, 31293
Apple	31115	Aiwa	30121, 31641	KLH	31390
AudioSource	33721		30158, 30189	LG	32197, 32676,
B & W	33943	Alco	31390	200,000	32284, 33285,
Bose	33708	AMC	31077		31293
Boston	33698	Anthem	33294	Linn	30189
Acoustics	230-000-002	Anthem	33294	Magnavox	30189, 31189,
Bowers &	33943	Statement			31831
Wilkins		Arcam	31189, 30189	Marantz	31289, 32114,
Curtis	33942	Audiotronic	31189		30189, 31189
Definitive	33645	Audiovox	31390	McIntosh	31289
Technology	30133300	Bose	31933, 31629	Micromega	31189
Denon	32502		33959	Myryad	31189
Dynavox	33231	Carver	30189, 30121,	Nakamichi	31313
Haier	33516		31189	Norcent	31389
Harman/Kardon	33517	Coby	31389, 32748,	Nova	31389
iLive	33175		33218	Onkyo	31805, 31320,
Insignia	33951	Curtis	31389	636	32730, 32503,
JBL	33756, 33535	Denon	32857, 31360,	000000	30135, 31298
JVC	33049		32516, 33347,	Optimus	31023, 30186
Klipsch	33915		32820, 32279	Panasonic	32967, 31275,
LG	33217, 33996	Dynex	32971		31288, 31633,
Martin Logan	33526	Epworth	30121, 31641,		32452, 33055,
Onkyo	33984, 33992		30158, 30189		33309, 31763,
Panasonic	33323, 33409	Gateway	31517		32745, 32105,
Philips	33962, 32675,	GE	33297		31308, 31676
	33282, 34012	General Electric	33297	Philco	31390, 31831

Audio - Receiv	ver cont.					Television cont.					
Philips	30189, 32459,	Advent	00761, 01570	Changhong	03814, 00765	Dynex	02049, 01463,	Gibralter	00017	iRIS	02189
100000000000000000000000000000000000000	31831, 32289,	Affinity	03717, 03716,	Cineral	00451		02184	GoldStar	00178	IRT	00451, 01661
	31266, 32311,		03870, 03577	Citizen	01935	Electrograph	01755, 01623	GPX	03980, 03977,	iSymphony	03429, 03382,
	31189	Aiwa	01362	Clarion	00180	Electrohome	00463, 01570,		03196		03118, 03094,
Pioneer	31223, 31935,	Akai	00702, 01675,	Claris	03807		01670	Gradiente	01369, 01029		03863
	31384, 32432,		00812, 01385,	Coby	03478, 03627,	Electron	02466, 02855	Grundig	00672	JC Penney	01347, 00051,
	31023, 32612		00672, 01935,	190400.00	02315, 02344,	Elektra	00017, 01661	Grunpy	00180	termination const.	00178, 00156
Polk Audio	31289, 30189		00765		02306, 02314,	Element	03559, 01687,	Haier	01749, 02309,	JCM	02189, 02256
Proxcan	31254	Alfide	00672		02345, 01634,		02183, 02964,		01748, 03382,	Jensen	01326, 03204,
RCA	31254, 32041,	America	04179		02338, 02326,		01886		01753, 03429,		00761
	32611, 32426,	America Action	00180		02340, 03629,	Elite	03867		02293, 02876,	JVC	01774, 01601,
	33297, 32655,	Anam	00180		01538, 02347,	Emerson	01864, 01394,		03987, 04120,		02321, 02271,
	31123, 31390,	AOC	01589, 03720,		02348, 03202		03623, 00171,		01570, 03204		01253, 00053,
	32719, 33281,		01365, 02014,	Commercial	01447		00463, 01963,	Hallmark	00178		03650, 00463,
	31023		04170, 02087,	Solutions			00180, 01913,	Hannspree	01348, 02786,		01670, 03841,
Samsung	31868, 32809,		02402, 01590,	Contec	00180		01886, 00178,		01351		04070, 02264,
	33154, 32137,		02479, 02621,	Contex	04053		01944, 00623,	Harvard	00180		00650, 01892
	31500, 31304		04184, 04185,	Continental	01682, 03321,		01661, 01665,	Havermy	00093	KC	04182
Sansui	30189		03707, 04101,		04179		02183, 00451,	H-Buster	03620, 03419	KDS	01498, 01687
Sharp	30186		04169, 04173	Continental	03322, 03321		00154, 03559	Helios	00865	KEC	00180
Sherwood	31077, 31905,	Aomni	01623	Electric		Emprex	01765	Hello Kitty	00451	Ken Brown	04056, 04099
	31517, 32169,	Apex Digital	00765, 02397,	Coradir	02844	Encross	00876	Hewlett	01642	Kioto	00785
	33120		00748, 01217,	Craig	00180, 03423	Envision	01589, 01365,	Packard		KLH	00765
Sherwood	32169		00890	Crown	00180, 00672		02087, 02014,	Himitsu	04179, 00180	Kolin	01240
Newcastle		Ario	02397	Crown Mustang	00672, 00898		02621	Hisense	03519, 02183	Konka	01939, 01385
Sony	31622, 31759,	Astar	01738, 01531	Curtis	03577, 02855,	Epson	01122		01660, 02098,	Kreisen	00876
	30158, 32172,	Asus	03340		03121, 02466,	Epworth	01362		01314, 00748,	KTV	00180
	31758, 31822,	Atvio	03638, 03636,		02352, 03895,	EQD	02014, 02087,		03382, 04029	Legend	02397, 02309
	32475, 31058,		03653		02397, 03939,		02277	Hitachi	01643, 03644,	Lexus	03638
	32522, 32860,	Audinac	00180		01326, 03636,	EQD Auria	02014, 02087,		00145, 01145,	LG	02731, 01423,
	33257, 33372,	Audiovox	02413, 01865,		04035, 01314,		02277		01345, 03639,		01859, 02358,
	33456		00180, 01564,		02559, 03228,	ESA	00812, 00171,		02433, 03697,		00178, 03941,
Stereophonics	31023		01868, 01276,		03382		01944, 01963		00679, 02215,		03397, 04017,
Sunfire	31313		01766, 01769,	Curtis Mathes	00451, 00702,	Fair Mate	01326		02981		02424, 01265,
Teac	31390		02121, 03065,		01661, 00093,	Favi	03382	Hitech	01682, 01814,		03979, 01753,
Technics	31308, 31633		00451, 00623		00145, 00154,	Fisher	00154, 01362		04179, 04183		00017
Thorens	31189	Auria	02087, 02014,	V76.929	01347	Fluid	02964	Hiteker	03118	LodgingStar	03147
Toshiba	31788, 31123		02277	CXC	00180	Frigidare	02231	HP	01642	LXI	00154, 00156,
Venturer	31390	Aventura	00171	Cytron	01326	Funai	01864, 00171,	Hyundai	03418, 01814		00178, 00017,
Vtrek	32426	Baysonic	00180	Daewoo	01661, 00623,		00180, 01271,	iLo	01665, 01684,	10000000	01347
Wards	30158, 30189	Bell & Howell	00154		00451, 00661,	2	01394, 01963		01990, 01463,	MAG	01687, 01498
Yamaha	32061, 32467,	BGH	04029, 00898,	2002	00672, 00154	Futuretech	00180	400000	01286, 01394	Magnasonic	01913
	33030, 30176,		04070, 02414,	Daytek	02241	Gateway	01755, 01756	Imperial	04183	Magnavox	01866, 03623,
	31276, 30376,		00876, 03485,	Dell	01403, 01863,	GE	00451, 01547,	Initial	01990		02372, 02597,
	33580, 31815,		04028, 04030	12000	01264		01447, 01347,	Insignia	02049, 01641,		01454, 01913,
	31376, 30186	Blue Sky	02153, 03997	Denon	00145		00051, 00178,		01564, 01326,		01944, 01963,
Zenith	31293, 32197	Bradford	00180	Digital	01765	Conomi	00765		02002, 01423,		01455, 01990,
Television		Britânia	02414	Lifestyles	01002 01555	General	00451, 01547,		01892, 01517,		03708, 00171,
	04150	Broksonic	00463, 01935,	Disney	01892, 01665	Electric	01447, 01347,		00171, 00463,		01365, 00051,
888	04159	ccs	01938, 01892	Dukane	01398		00051, 00178,		01385, 01660,	Manauca	01755, 01867
Ace	01339, 04143	CCE	03782, 04091,	Dumont	00017	CEM	00765		01963, 02184,	Magnum	04179
Admiral	04030, 03485,	Colora	00623, 04092	Durabrand	00463, 00171,	GFM	00171, 01665,		02416, 02751,	Marantz	01398, 01454
	04111, 00093,	Celera	00765		01570, 01665,		01963, 01886,	lates	03227	Matsushita	00051, 00250,
	00463	Champion	01362	•	00178, 00180		01864, 01865	Inteq	00017		00650

Television cont						Television cont					
Maxent	01755, 01757	Nordmende cont.	03134, 03327,	Polaroid cont.	01498, 01276,	RevolutionHD	01623	Soundesign	00178, 00180	Toshiba cont.	01265, 00093,
MB Quart	01868	Norwood Micro	03767, 03835	000000000000000000000000000000000000000	01538, 01385,	Runco	01398, 00017	Soyo	01520	100000000000000000000000000000000000000	00154
Megatron	00145, 00178	NuVision	01286		01767, 03942,	Sampo	01755	Spectronia	01498, 01687	TruTech	01665, 01723
Memorex	00463, 01570,	Ölevia	02158		04035, 01687,	Samsung	02051, 00812,	Speler	04041	TVS	00463
	01670, 01938,	80,0000	01610, 01240,		02121, 00765,		01632, 03993,	Squareview	00171	Upstar	04182
	00178, 01892,	Onwa	01331, 01144		00865, 01314,		00702, 00766,	SSS	00180	US Logic	01286
	01665, 00150,	Optimus	00180		01766, 04074,		00650, 00178	Starlite	00180	Venturer	01865, 01868
	00154, 01687,	0.0000000000	00250, 01927,		01286, 01326,	Sansei	04030, 00451	STI	03793	Victor	00053
	01924, 01927		01913, 01924,		02002	Sansui	00463, 01892,	SunBriteTV	02337, 01610,	Vidikron	01398
MGA	00150, 00178		00154, 00650,	Portland	01661, 00451	3411341	03540, 01670,	Summer.	02528	Vidtech	00178
Microsonic	01326, 02483,	Optique	00679	Prima	01753, 00761,		01935, 01463,	Superscan	00864, 01944,	Viewsonic	02014, 02087,
	03328, 03419,	Optonica	02189		01749		03564, 01938,	Superseum	00093, 00171	Tiensome	03706, 00864,
	03679	Orion	00093	Prism	00051		01409, 04053,	Supersonic	03593, 03154,		01330, 01627,
Midland	00017, 00051		00463, 01463,	Proscan	02183, 03382,		03377, 00171,	Supersome	01753, 02104,		01640, 01755,
Mintek	01990		01938, 03485,	-0.4073.00000	03577, 02256,		03559		03595, 03204,		02049, 02111,
Miray	03847, 02414,		01892, 03540,		01447, 03332,	Sanyo	01142, 01362,		03894		02277, 00885,
	02429, 03183,	Panasonic	03650		03717, 03895,	Sanyo	00154, 03488,	SVA	00748, 00865,		01542, 01564,
	04176, 04177	ranasonic	01480, 01291,		03939, 01347,		03697, 03861,	JVA	01963		01578, 01742,
	01814, 03322,		00250, 00650,		02147, 02746,		00799, 00088	Sylvania	01864, 01886,	Viore	01365
	00785, 03485,		02264, 00051,		03429, 03636,	Canadan	03899, 02528	Sylvallia	00171, 01963,	viore	02352, 03382,
	04178, 00898,		01927, 01947,		04035	Sceptre					
	03309, 03321			Proton	00178		02337, 01217,		01944, 01913,		03118, 03429,
Misakai	00171		01636, 01924,	Proview			01360, 04139,		01394, 01665,		02104, 03863,
Mitsubishi			01941, 03825,	Pulsar	01687, 01498		00878		01271, 01314	15.1	03094, 01684,
Electric	01250, 00150,		00053, 00093,	V5/21/2/2/2	00017	Scotch	00178	Symphonic	00171, 01913,	VisionQuest	03594, 03154
Electric	00178, 01797,		00145, 00150,	Pyle Dyla Hanna	02196	Scott	00178, 00180		01944, 01963,	Vivitek	03154
Mitsui	00093		00154, 00156,	Pyle Home	02196	Sears	00154, 00156,	20000	01394, 00180	VIZIO	01369
WIICSUI	04179, 03658,	Describber .	00178, 01271,	QuantumFX	02337		00171, 00178,	Syntax	01610, 01240,		01758, 03758,
Motorola	03638	Panavideo	01347	Quasar	00051, 00250,		01547	2.0	01144, 01331		02707, 02757,
Multitech	00093	Panavox	03679		01291, 01927,	Seiki	03953, 02964	Tandy	00093		03415, 02512,
NAD	00180	PARK	04057		01924, 03899,		03559, 03560,	Tatung	01286, 01756	2744.000.00	01756, 00864,
NAU	01156, 00156,	Penney	02104	0-41-611	00650	10.0	00178	TCL	02434, 03183,	Vuon	00885
Massa	00178	et il	01347, 00051,	RadioShack	00180, 00178,	Seiko Epson	01122		02429, 033426,	Wards	03418
Naxa	02104, 04093,	Philco	00178, 00156		00154	Seleco	01351		03847, 04176,		00178, 00017,
	03154, 03382,		03426, 02414,	RCA	02746, 02932,	Semivox	00180		04177, 02414,		00156, 00051,
NEC	03423		03639, 03697,		02434, 01447,	Semp	01743, 00156		03047, 00898,	DARKET STORY	01156, 01347,
NEC	01797, 01704,		01665, 00171,		04214, 02247,	Semp Toshiba	01743, 03793,	No. 18394	02403, 04178	Waycon	00154, 00180
	01398, 00876,		01029, 01271,		03577, 01781,		03469, 00156	Technics	00051, 00250,	Westinhouse	00156
A 10 (10 A 10 A 10 A 10 A 10 A 10 A 10 A	02293		01963, 01394,		02187, 03382,	Sens	01865		00017, 01347,		01712, 03579,
NetTV	01755	52723	01661, 00145,		01547, 01347,	Serie Dorada	03814	16 60 16	00650		03382, 00885,
New Acoustic	01156, 00156,	Philips	01362, 00463		03717, 03332,	Sharp	02360, 00818,	Techwood	00051		01300, 03949,
Dimension	00178		01867, 02372,		00679, 02403,		02951, 03394,	Teknika	00180, 00150		02293, 03094,
NEX	01814		01454, 01455,		01661, 02429,		01602, 02402,	Telefunken	02414, 00702,		03470, 00889,
Nexus	02183		02374, 02597,		03147, 03378,		03867, 00093		04025		00890, 01282,
Electronics			02708, 01744,		03419, 00093,	Sheng Chia	00093	TMK	00178		02397, 03908,
Nikko	00178, 00017,		01866, 02622,		01385, 01868,	Sigmac	03477, 03423	TNCi	00017	0.0000000000	00451, 00463,
	01347, 00154,		00690, 00017,		02002, 02183,	Silo	03794, 03477,	Tophouse	00180	White	01217
	00156		03623, 00171,		02855, 03938,		04182	Toshiba	01524, 01656,	Westinghouse	00623,01661,
Nimbro	02104		01944, 01365,		03939, 00051,	Silo Digital	03794, 03477,	03/00/00/00/00	02724, 00156,	Wyse	00463, 01913
Noblex	01362, 03697,		01990, 01394,		00090, 03121,		04182		03134, 01156,	Xoceco	01365
	04029, 03803	Pioneer	01589	#25500 (CT0710)	03636, 04093	Síragon	04057		01256, 02006,	V9 C 94 7 ( 763.0)	01753, 00761,
	04030, 00154		01457, 00679,	Realistic	00154, 00180,	Solé	01623		01935, 01945,	Zenith	01749
Norcent	01365, 01589,	Planar	01260, 01398	650.70	00178	Soneview	04179		02684, 01743,	2000 10 70000	00017, 00178,
	00748, 01590	Polaroid	00679, 01589	Recco	03847, 00898,	Sony	00810, 01300,		03469, 01704,		01145, 01265,
Nordmende	03419, 03861,		01523, 01769,		01814, 03183		01685		00650, 01369,		01859, 01423,
									))		,,

Zenith cont.	00145, 01661,	iLo	01990	RCA	04214, 02187,
	02731, 01365,	Initial	01990		02746, 02932,
	02358, 00463	Insignia	02049, 01641,		02247, 00093,
TV Combo		5320 TC 5500	01963, 02002,		01868, 02002,
I v Combo			02416, 02751,		03382, 00051,
Admiral	00463		03227, 01326,		01447
Advent	01570		01517, 10892	Samsung	02051
Affinity	03870, 03717	iSymphony	03429, 03094	Sansui	01670, 01935,
Akai	01675, 01935	JVC	02271, 01601,		03564, 01938,
America Action	00180	864	01670, 01774,		03377
AOC	04173		01253	Sanyo	03488
Apex Digital	00765	Ken Brown	04099	Sceptre	02528, 04139,
Astar	01531	Konka	01939	18)	02337
Audiovox	01865, 02413,	LG	02731, 01423	Sens	01865
	00180, 01766,	LXI	00154	Sharp	00818, 00093,
	01769, 03065,	Magnasonic	01913 02597,		02360
Blue Sky	01868	Magnavox	01913.	Superscan	01944
Broksonic	02153		01963, 01944,	Supersonic	03593, 01753,
	00463, 01935,		02372, 01866,	Supersonic cont.	02104, 03595,
Citizen	01938		03708, 01454,	Sylvania	03894
Coby	01935		00051, 01990		01963, 01944,
	02315, 02344,	Memorex	01938, 00463,		01913, 01886,
	03627, 02340,		01670, 01924,	Symphonic	01864, 01394
	01538, 02347,		01927	Symphonic	01913, 01944,
Continental	03202, 02314	Mintek	01990	Toshiba	01963
Electric	03321	Mitsubishi	00093, 00150,	TOSTING	02006, 01935,
Coradir	03322	Electric	00178		01945 02684,
Curtis	02844	Naxa	02104, 03382		03469, 01524,
	02855, 03895,	Nikko	00154		00156, 01256,
	02466, 04035,	Nimbro	02104	Venturer	01656
Daewoo	02559, 03636	Nordmende	03835	Viewsonic	01865, 01868
Durabrand	02000, 00000	Optimus	01927, 01913,	Viore	02049, 00864
Dynex	00463, 00171	Optimos	01924	11010	03429, 02352,
Electrohome	02049, 02184	Orion	01938, 01463		03094, 02104,
Element	01670	Panasonic	01927, 01947,	Westinghouse	03382, 03118
Emerson	02964	Tanasonic	01924, 01941,	White	01300, 01712
2111013011	01886, 01864,		00250, 01291,	Westinghouse	00463, 01913
	01963, 01913,		01636, 01480,	Xoceco	00403, 01313
	00463, 01944,		00051, 00093,	Zenith	01753
ESA	01394, 00171		00178, 03825	Lemen	0017, 00178
Favi	01944, 01963	Philco	01963	Video - VCR	0017,00178
Funai	03382	Philips	02597, 01394,	Humax	20739
runui	00171, 01394,	rinips	01455, 02372	Philips	20739
GE	01963	Polaroid	75511250553285Y	TiVo	20739
General Electric	00051	Polatolu	01769, 01523,	1100	20/39
GFM	01963		01538, 03942,	Video - DVD	
GoldStar	00178		01766, 04074,	Accurian	20675, 21416
GPX	03980, 03977,	Prima	02002	Alco	20075, 21416
GFA		Prima Proscan	01753	Allegro	20869
Union	03196	Proscan	02256, 03895		25.00
Haier	01753, 02309,	Dula	03429, 03636	Amvox Anox Digital	22840
	03429, 01749,	Pyle	02196	Apex Digital	20672, 20717
Hisansa	01748	QuantumFX	02337	Asahi Audio Authority	22615
Hisense	03519	Quasar	00051, 01927,	Audio Authority	22555
Hitachi	0364	I .	01924, 00250	Audiovox	20717

Vic	len	_	DV	'n	con	t
YIL	ieu		υv		COL	

VIGEO - DVD C	OIIC.				
BBK	21224	JVC	22365, 22855,	RCA cont.	22213, 20717,
Bel Canto	21571		20623, 21164,		22871, 21769,
Design			20867,21602		23464
Blaupunkt	20717	Kawasaki		RE-BL	22555
BuBuGao	21224	Kenwood	20534, 20490	Rio	20869
California Audio	20490	KLH	20717	Rotel	20623
Labs		Konik	22691	Samsung	20199, 20573,
Cinea	20831	Lenoxx	22213	1322	22069, 21075,
CineVision	20833, 20869	Lexicon	22545		21573, 21470,
Coby	22494, 22746,	LG	21602, 20741,		22113, 22269,
	21351, 20672	207706	20869, 22135		22369, 22329,
Cougar	22693	LiteOn	21738, 21416		22489, 21044,
Craig	20831	Logitech	22639		22843, 22556,
Curtis	22235, 23052	Magnavox	20675, 21354	40000000	20744, 20490
Curtis Mathes	22331, 23925	60	20503, 20646,	Sanyo	20670
Daewoo	20833, 20869		23488, 21506,	Schneider	20646
Days	22857		20539	Semp	20503
Denon	22258, 22748,	Marantz	22481, 20539,	Semp Toshiba	20503
	20490	CONT. (CONT.)	22414, 23444	Sensory	
Digital Max	21738	McIntosh	21273	Science	
Diplomat	22814	Memorex	22213, 20831,	Sharp	20630, 22250,
Directed Video	20717	90394070390899	23153, 21270,	55,000,000	20675
Disney	20675, 21270	0.000	22331	Sherwood	23052, 23837,
Durabrand	23464	Mirosoft	22083, 22627,	590000000000000000000000000000000000000	23925
Dynex	22596		20522	Sonic Blue Sony	20869
ElectroVision	22822	Mintek	20717	Sony	21516, 21633,
Emerson	20675, 22213	NAD	20741	-780	21033, 20864,
Fisher	20670	Naxa	22235	100000000	21070, 20772
Funai	20675	Nesa	20717	SV2000	20675
Gateway		New Acoustic	20741	Sylvania	20675
GE	20717, 20522	Dimenision		Symphonic	20675
General	20717, 20522	NKS	22834	TCL	22587
Electric		Ölevia	22331	Teac	
GFM	20675	Onkyo	22147, 21627,	Technics	20490, 20703
Go Video	20869, 21044,		20503, 21769	Toshiba	23157, 22705,
	20741, 21075,	Орро	22545, 21224	200000000000000000000000000000000000000	20503, 23857,
	20744, 20833,	Panasonic	21641, 23641,		22277, 22006,
	20717	. 30100000 0 2220	20490, 21579,		21510, 21769,
GoldStar	20741, 20869		20703, 20503		21608
GPX	22235	Philco	20675,	TruTech	20675
Greenhill	20717	Philips	22056, 22434,	Urban	20503
Grundig	20539	- 23	20646, 21354,	Concepts	
Harman/Kardon	20702, 20582,		20539, 21506,	Venturer	
	21229, 22927,		23488, 20503,	VIZIO	22563
	23228	100.00	22084, 20675	Vtrek	22587
Hello Kitty	20831	Pioneer	22442, 22854,	WB Electronics	22555
Hitachi	20664, 20573		21571, 20142,	Xbox	22083, 22627,
Hiteker	20672		20631	2020/00/00	20522
Initial	20717	Polaroid	21013	Yamaha	22298, 20497,
Insignia	22596, 22095,	Polk Audio	20539		20539, 20545,
0.000 1000 000	22428, 20675,	Presidian	20675, 21738		20490, 21354,
	21013, 20741	Proceed	20672		20646, 23837,
Integra	22147, 21769	Proscan	20522		21416
Irradio	20646	RCA	20522, 21013,	Zenith	20741, 20869,
JBL	20702	13035070	22919, 22587,		20503

## Blu-Ray Disc

		0.000			
Curtis Mathes	22331, 23925	Memorex	22331	Sharp	22250
Denon	22258, 22748	Microsoft	22627	Sherwood	23052, 23837,
Harman/Kardon	22927, 23228	Ölevia	22331		23925
Insignia	22596, 22428,	Onkyo	22147	Sony	21516, 20772,
	20675	Орро	22545	Sylvania	20675
Integra	22147	Panasonic	21641, 23641	Toshiba	23157, 23857,
JVC	22365, 22855	Philips	22434, 22084		22705
Lexicon	22545	Pioneer	22854, 22442,	VIZIO	22563
LG	21602, 20741	133559	20142	Xbox	22627
Magnavox	20675	RCA	23464	Yamaha	22298, 23837
Marantz	22414, 23444	Samsung	20199		

## **RECORD WORKING CODES HERE**

Device/Location	

## **TROUBLESHOOTING**

Problem	Solution
The LED does not blink when a key is pressed	Replace the Batteries with two (2) new AA Batteries
LED blinks when key is pressed but TV or STB does not respond	Makesureyouareaiming the remote control at your device and that you are within 25 feet of the device you are trying to control
The LED blinks 5 times with each key press	The batteries need replacement. Replace the batteries.

For more detailed information on video, internet, and telephone services from FiberNET, please consult our website <a href="https://www.musfiber.net">www.musfiber.net</a> Clickon FiberNET User Guide.

